



Burnie City Council 2011 election report

Table of contents

- Local Government Elections in Tasmania
- Report on the 2011 Burnie City Council Election
- List of Councillors (Aldermen) following the 2011 elections
- Councillor (Aldermen) results
- Mayor and Deputy Mayor results

Local Government Elections in Tasmania

Every two years elections are held in all 29 municipal areas for the positions of mayor and deputy mayor and half the councillors. Where required, by-elections are held concurrently for vacancies that have occurred since the last elections.

The Tasmanian Electoral Commission (TEC) supervises the conduct of elections in accordance with the *Local Government Act* 1993. Elections by postal ballot have been held approximately biennially since 1994, with the next elections due in October 2013.

Since 2000, mayors and deputy mayors have been elected directly by the electors in all municipal areas. Previously, in most councils, mayors and deputy mayors were elected by the councillors at the first meeting of a new council.

Candidate information booklets and complete election results for the state are available from the TEC and are posted on the TEC website www.tec.tas.gov.au.

2011 Election timetable

Notice of election published	Saturday 10 September
Electoral rolls closed	6 pm Thursday 15 September
Nomination period	12 September–12 noon on 26 September
Nominations closed	12 noon Monday 26 September
Nominations announced &	
draw for ballot paper positions	12 noon Tuesday 27 September
Ballot material delivered to electors	11–14 October
Polling period	11–25 October
Close of poll	10 am Tuesday 25 October

Casual vacancies

Casual vacancies are filled by recount where possible, unless the vacancy occurs within 6 months of a forthcoming election. Only unelected candidates from the relevant election may contest a recount. A candidate elected at a recount serves until the next council election. If a recount is not possible, a by-election is held—with the candidate elected to serve for the remainder of the term of office of the original councillor.

Elector polls

A council may hold an elector poll on any issue it determines. It may also be required to hold an elector poll following petitions from electors in accordance with Part 6 of the Act. A council is not bound by the result of an elector poll.

Electoral system

Voting in Tasmanian local government elections is not compulsory.

Elections for councillor positions are conducted using a system modelled on the Hare-Clark method of proportional representation used in Tasmanian House of Assembly elections.

Mayoral and deputy mayoral elections use a preferential system similar to that used for Tasmanian Legislative Council and federal House of Representatives elections.

Julian Type ELECTORAL COMMISSIONER February 2012

Report on the 2011 Burnie City Council Election

Elections were held for the positions of Mayor and Deputy Mayor for 2 year terms, and 4 Councillors (Aldermen) for 4 year terms.

14 006 Burnie City electors were enrolled for the 2011 elections, comprising 13 821 (98.68%) from the State House of Assembly roll and 185 (1.32%) from the General Manager's roll.

60.18% of Burnie City electors returned their ballot papers in comparison with 54.28% statewide.

Candidates at the 2011 elections

	Mayor BOYD, Alvwyn*	Montello	*	Councillors (Aldermen) ALTIMIRA, Jim	Natone
★	KONS, Steve	Burnie		ANDERSON, Mick	Upper Burnie
				ARNOL, Shaun (Des)	Hillcrest
	Deputy Mayor			BENTLEY, Robert	Mooreville
	ALTIMIRA, Jim	Natone	★	BLAKE, Ron	Montello
★	FRENCH, Sandra	Burnie	★	BOYD, Alvwyn*	Montello
	GREEN, Steve	Stowport		EDNEY, Darrell	Upper Burnie
			★	GREEN, Steve*	Stowport
	\star denotes elected candidate			LYNCH, Chris	Upper Burnie
	* denotes seeking re-election			MATTHEWS, Mick	Stowport

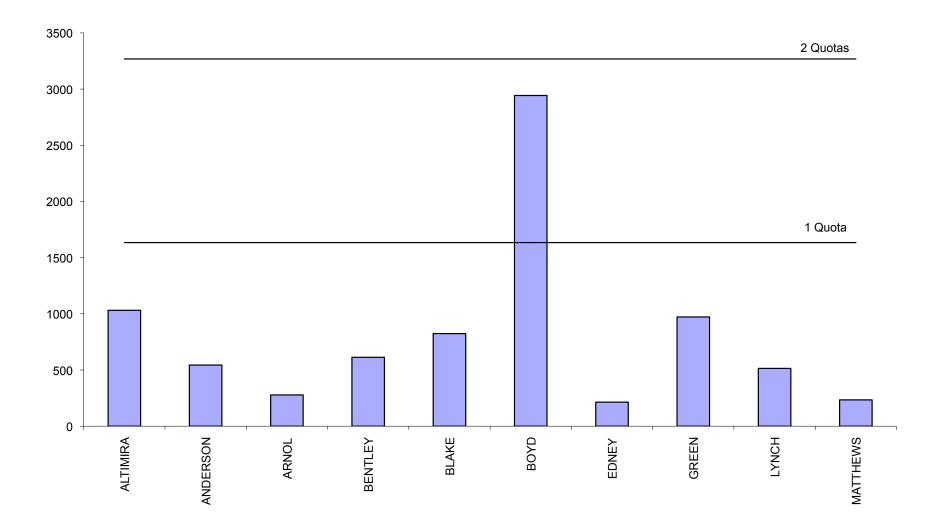
Burnie City Councillors (Aldermen) following the 2011 elections

Mayor	9 Councillors (Aldermen)					
term ends 2013	term ends 2015	term ends 2013				
KONS, Steve	BOYD, Alvwyn	KONS, Steve				
Deputy Mayor	GREEN, Steve	DOW, Anita				
term ends 2013	ALTIMIRA, Jim	SIMPSON, James				
FRENCH, Sandra	BLAKE, Ron	FRENCH, Sandra				
i iteli veri, ballura		RYAN, Malcolm				

Burnie City Council - 2011 Councillor election

Polling closed at 10am 25 October 2011 Number to be elected: 4 Returning Officer: Mr Andy Brockbank				Electors enrolled: 14 006 Declarations returned: 8 429				Declarations rejected: 159 Declarations admitted: 8 270			r adjustment papers: 8 26	Formal Votes: 8 167 Informal ballot papers: 94 Informality rate: 1.14%		
				Response: 60.18%			Rejection rate: 1.89%			·····				
														Quota = 1634
Count	ALTIMIRA	ANDERSON	ARNOL	BENTLEY	BLAKE	BOYD	EDNEY	GREEN	LYNCH	MATTHEWS	Votes Exhausted	Loss (Gain) by Fraction	Total Votes	Remarks
1	1031.00	544.00	278.00	613.00	824.00	2943.00	214.00	972.00	514.00	234.00			8167.00	BOYD elected 1
2	209.04	72.94	41.36	224.61	237.95	- 1309.00	32.46	338.92	90.29	61.38		0.05		BOYD's surplus distributed
	1240.04	616.94	319.36	837.61	1061.95	1634.00	246.46	1310.92	604.29	295.38	-	0.05	8167.00	
3 to 4	46.78	32.22	17.22	23.22	22.00		- 246.46	45.22	35.78	24.00		0.02		EDNEY excluded
	1286.82	649.16	336.58	860.83	1083.95	1634.00	0.00	1356.14	640.07	319.38	-	0.07	8167.00	
5 to 6	59.89	49.11	22.77	39.34	44.67			58.67	44.89	- 319.38		0.04		MATTHEWS excluded
	1346.71	698.27	359.35	900.17	1128.62	1634.00		1414.81	684.96	0.00	-	0.11	8167.00	
7 to 8	53.89	31.77	- 359.35	47.78	54.00			90.00	81.00		0.88	0.03		ARNOL excluded
	1400.60	730.04	0.00	947.95	1182.62	1634.00		1504.81	765.96	-	0.88	0.14	8167.00	
9	135.00	- 646.00		112.00	134.00			168.00	93.00		4.00	0.00		ANDERSON part excluded
	1535.60	84.04		1059.95	1316.62	1634.00		1672.81	858.96	-	4.88	0.14	8167.00	GREEN elected 2
10	13.78	- 84.04		27.57	26.24				13.78		2.66	0.01		ANDERSON excluded
	1549.38	0.00		1087.52	1342.86	1634.00		1672.81	872.74	-	7.54	0.15	8167.00	
11	12.24			8.54	9.47			- 38.81	7.62		0.92	0.02		GREEN's surplus distributed
	1561.62	•		1096.06	1352.33	1634.00		1634.00	880.36	-	8.46	0.17	8167.00	
12	210.00			271.00	220.00				- 746.00		45.00	0.00		LYNCH part excluded
	1771.62			1367.06	1572.33	1634.00		1634.00	134.36	-	53.46	0.17	8167.00	ALTIMIRA elected 3
13				48.03	63.60				- 126.74		15.12	(0.01)		LYNCH excluded
	1771.62	•		1415.09	1635.93	1634.00		1634.00	7.62	-	68.58	0.16	8167.00	BLAKE elected 4

2011 Burnie City Councillor election - first preferences



Burnie City Council

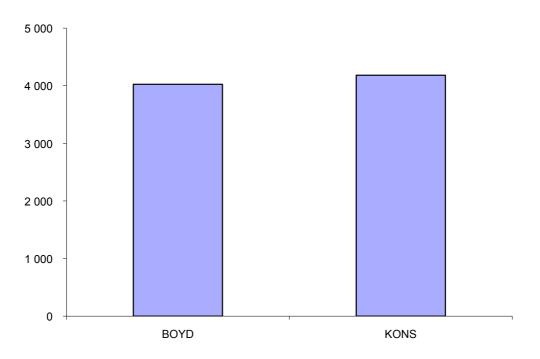
Polling closed at 10am 25 October 2011 Returning Officer: Mr Andy Brockbank

Mayor	Declarations adm	itted: 8 270	Formal Votes: 8 207				
	Ballot paper adju	stment: 8	Informal ballot papers: 55				
	Total ballot paper	s: 8 262		67%			
	Candio	dates					
	BOYD	KONS	Total Votes	Absolute Majority	Remarks		

8 207

4 104 KONS elected

Count 1First Preferences4 0254 182



2011 Burnie City Mayor election - first preferences

Burnie City Council

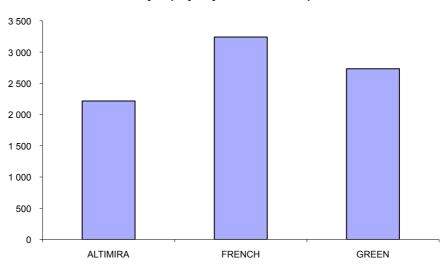
Polling closed at 10am 25 October 2011 Returning Officer: Mr Andy Brockbank

Deputy Mayor

Declarations admitted: 8 270

Ballot paper adjustment: 9 Total ballot papers: 8 261 Formal Votes: 8 191 Informal ballot papers: 70 Informality rate: 0.85%

			Candidates					
		ALTIMIRA	FRENCH	GREEN	Exhausted	Total Votes	Absolute Majority	Remarks
Count 1	Progress Total	2 217	3 241	2 733	0	8 191	4 096	First preferences
Count 2	Votes transferred	-2 217	797	1 157	263			Altimira excluded
	Progress Total	0	4 038	3 890	263	8 191	3 965	French elected



2011 Burnie City Deputy Mayor election - first preferences